



#### Center for Rural Health

- \*Focuses on:
  - Education, Training, & Resource Awareness
  - Community Development & Technical Assistance
  - Native American Health
  - Rural Health Workforce
  - Rural Health Research
  - Rural Health Policy
- \* Web site: http://ruralhealth.und.edu
- Established in 1980, at the University of North Dakota School of Medicine and Health Sciences in Grand Forks, ND



# National Resource Center on Native American Aging



- The NRCNAA is one of three centers that are funded through the Administration on Aging. The other two centers are:
  - The National Resource Center for American Indian, Alaska Native and Native Hawaiian Elders (Alaska)
  - National Resource Center for Native Hawaiian Elders (Hawaii)
- ❖ NRCNAA established in 1994, at the Center for Rural Health, University of North Dakota School of Medicine and Health Sciences

NRCNAA 2012

3



### NRCNAA MISSION

"is to identify and increase awareness of evolving Native elder health and social needs".

❖ Web site: www.nrcnaa.org



### NRCNAA AIMS

- Empowerment of Native American leaders and service providers
- Honoring and maintaining cultural values while providing high-quality services



# Objectives of Presentation

- What is the Survey of Elders needs assessment?
- What is the purpose of conducting a needs assessment?
- \*What is done with the needs assessment results?



# Identifying Our Needs: A Survey of Elders

- **❖** AOA funded project
  - \* Assesses elders' social and health needs
  - ❖ 3 year cycles (I-IV concluded with current cycle V in progress).
  - Provides tribes with the opportunity to collect information for their communities.
  - Provides tribes with technical assistance and training to conduct a needs assessment



### What is a needs assessment?

- ❖A process where local interests or issues are defined.
- A method by which the nature and extent of needs can be both assessed and documented.
- ❖A basis for planning that is evidence based.



## Purpose of Needs Assessment

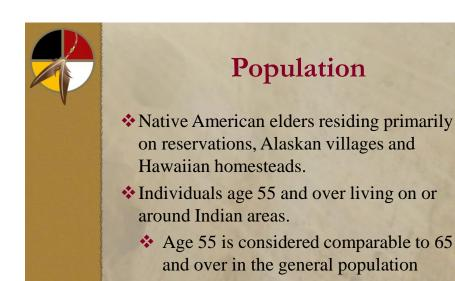
- \*Assists tribes in assessing options and developing an action plan to address local needs.
- Provides documentation required for planning and grant purposes including fulfilling requirements for tribes' Title VI elder nutrition program grant applications.
- Provides documentation (Family caregivers percentages) to apply for elder caregivers grant applications.



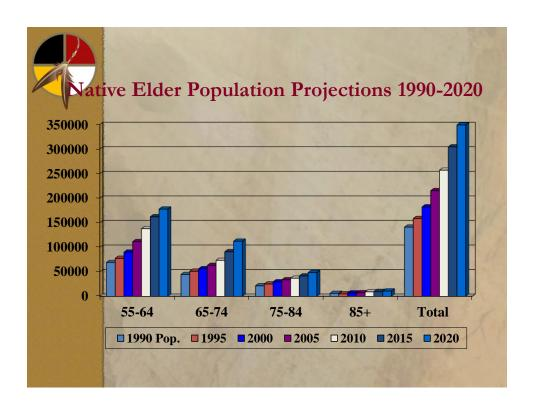
## Tribal Diversity

- NRCNAA's model addresses diversity between and within tribes:
  - Measures local community needs which are then unique to that community and fit only that particular community.
  - ❖ Model utilizes a custom-fitting measure.

One Size Does Not Fit All



Data is age adjusted






## The Needs Assessment Survey

- The primary method of data collection is the survey instrument (administered face-to-face with the elders).
- ❖ A standardized assessment instrument
  - Surveys provided to the tribes by NRCNAA at no cost.
  - Surveys processed (optical scanner) by NRCNAA at no cost.
  - A copy of the survey can be viewed at http://ruralhealth.und.edu.projects/nrcnaa/pdf/cycleiv.survey instrument.pdf



# Sampling and Interviewing

- ❖ If you use the NRCNAA
  - we will assist with determining sample size and how to draw tribal samples that best represent elderly populations.
  - ❖Call toll free-1 800 896 7628
- **❖NRCNAA** interviewing suggestions:
  - ❖Face-to-face surveying/interviewing
  - Trained staff or volunteers to ask the questions and fill out the survey for the elderly





# Survey Needs Data

- ❖ General health status of elders
- ❖ Indicators of chronic health
- Indicators of visual, hearing, and dental
- Tobacco and alcohol use patterns
- ❖ Diet, nutrition, and exercise
- Social support patterns, housing and work
- Health care access
- Unmet needs
- Use and acceptance of services



#### **National Resource Center Provides:**

- ❖ Survey instruments a standardized tool
- **♦** Assistance with sampling
- ❖ Training on data collection
- ❖ Technical support
- ❖ Data entry
- Data analysis
- Statistical profiles of your elders
- Comparisons with national norms

NRCNAA 2008

17



#### **Local Communities Provide:**

- \* A resolution from their tribal councils
- ❖ A number or count of the elders in the community
- Data collection
- ❖ A repository for the findings and are responsible for getting them to the right people
- Local implementation and coordination

NRCNAA 2008

18



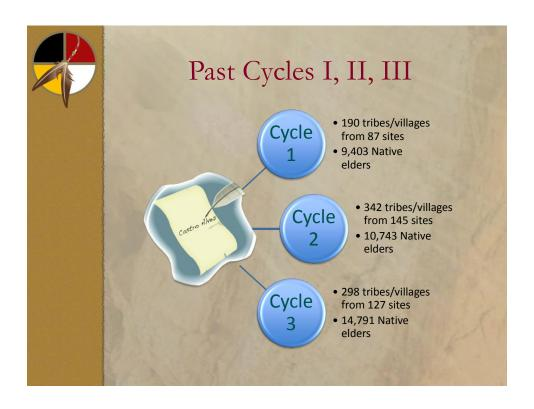
## Post Data Collection

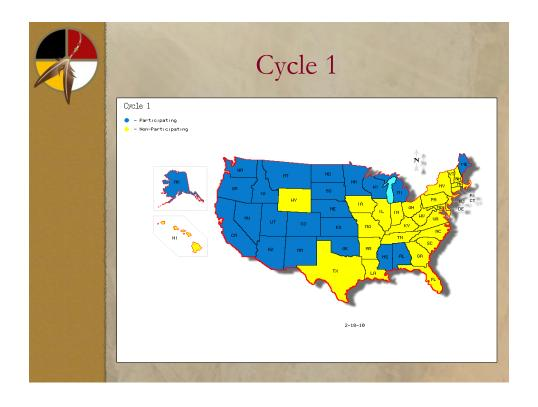
- NRCNAA receives completed surveys from participating tribes.
  - Surveys are scanned and coded for statistical analysis
  - A data file is created for each tribal participant
  - Standard measures are created (such as Body Mass Index, ADL and IADL limitations, chronic diseases and service uses).

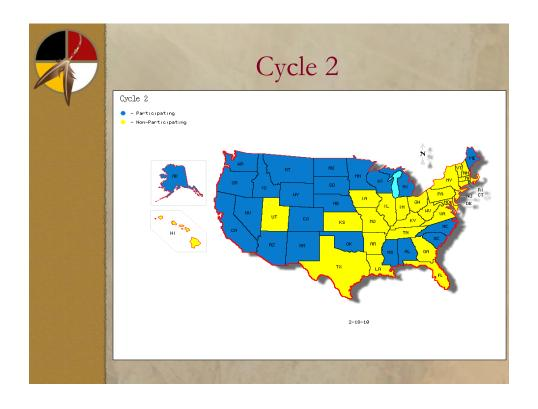


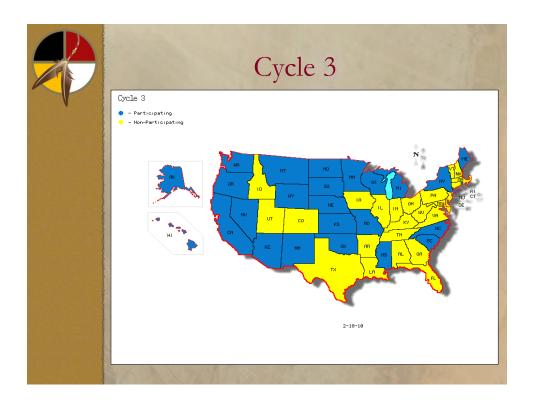
### Result Tabulations

- NRCNAA prepares comparison sheets for all participating tribes:
  - Includes each tribe's data, national data, and data for all Native American elders (tribal aggregate).
- Sample comparison sheet can be seen at: <a href="http://ruralhealth.und.edu/projects/nrcnaa/pdf/comparison.pdf">http://ruralhealth.und.edu/projects/nrcnaa/pdf/comparison.pdf</a>
- The comparison sheets allow a context for interpretation:
  - Helps to determine whether each tribe's elders are healthier or less healthy than the norm or whether they have more chronic disease.







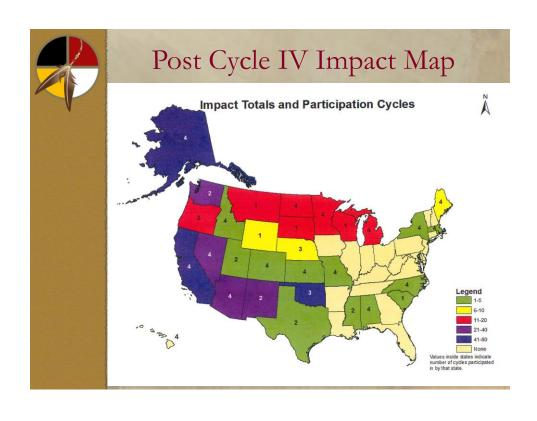


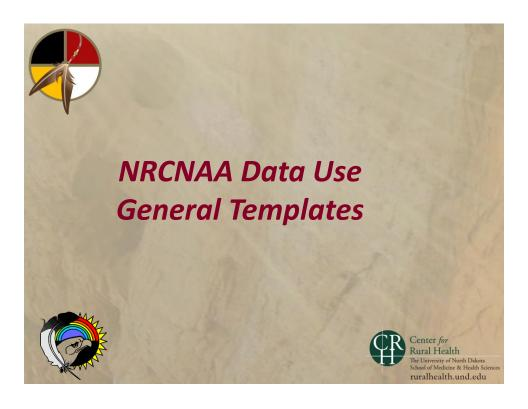


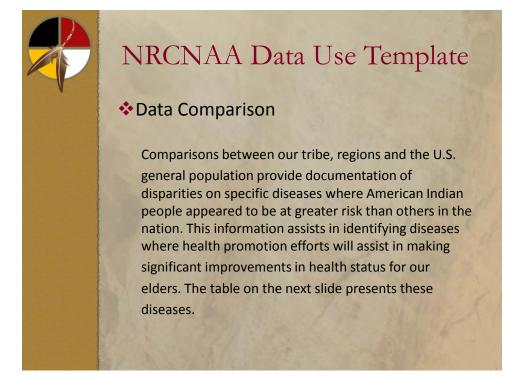
# Current Status of Needs Assessment

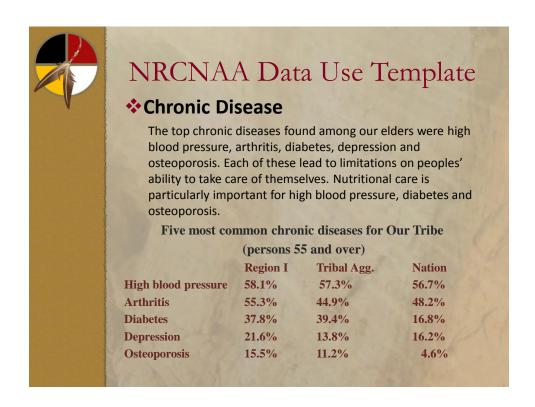
- **❖** Cycle IV (ended March 31, 2011)
  - 303 Tribes/Alaska Native Villages/Hawaiian Homelands from 166 sites
  - ♦ 18,089 Native elder participants have filled out the needs assessment survey
  - ❖ All 12 I.H.S. Regional Areas are represented in the national file.

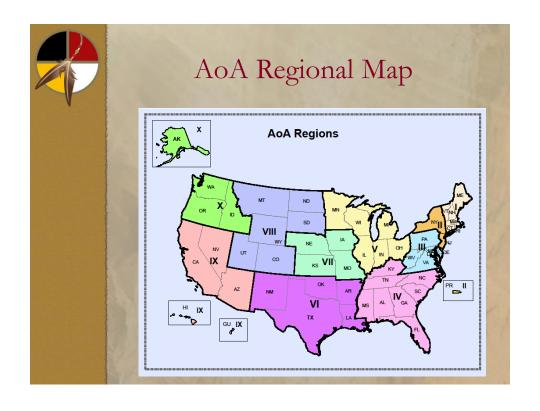
Cycle V runs from April, 2011 to December, 2013





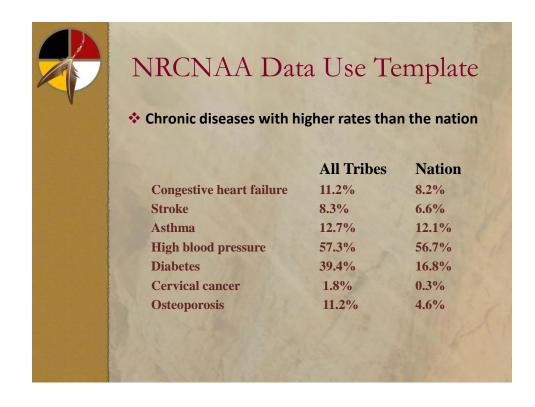


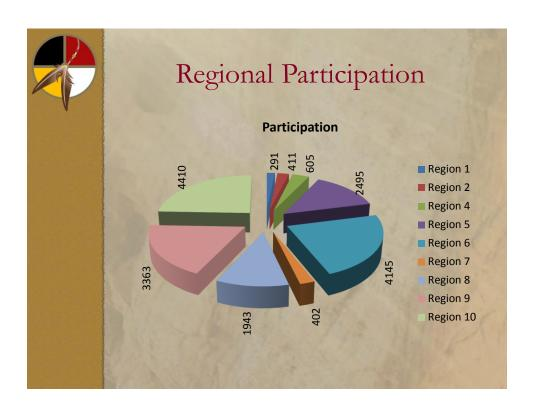






				19. 3	
	High Blood Pressure	Arthritis	Diabetes	Depression	Osteoporosis
National	56.7%	48.2%	16.8%	16.2%	4.6%
Tribal Agg	57.3%	44.9%	39.4%	13.8%	11.2%
Region 2	53.3%	40.1%	40.9%	8.3%	12.9%
Region 4	59.3%	41.3%	49.6%	7.8%	7.9%
Region 5	58.1%	50.1%	43.9%	18.2%	12.7%
Region 6	57.8%	42.8%	41.8%	13.7%	9.4%
Region 7	58.5%	46%	42.5%	12.2%	9.7%
Region 8	56.9%	44.9%	41%	13.4%	12%
Region 9	61.5%	41%	48.1%	13.8%	11.7%
Region 10	53.3%	47%	25.4%	12.5%	11.4%
PAGE DES	30561	THE PLANS	300	3 (B) (1) -	90 3









# Community Level Data Uses

- Renewal of Title VI Native Elder Nutrition and Caregiving Grants
- Strengthening of grant proposals
- Documentation of health disparities
- Documentation of need for health promotion, home and community based services, and assisted living



# Regional and National Data Use

- The applications for data at these levels are numerous and focus on:
  - Training for increasing skills for Native elder service providers
  - Advocating for resources at the state, regional, and national level



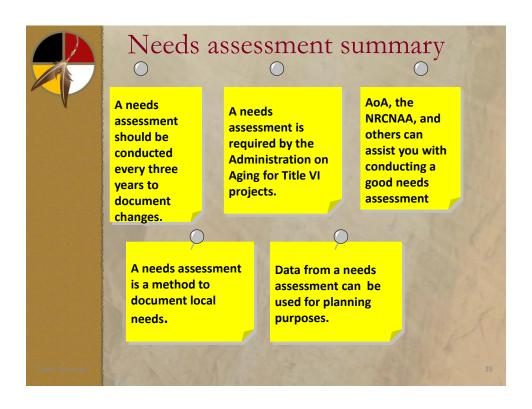
# Regional and National Data Use continued

- Developing policy for informing national Native elder organizations
- Filling the research gap for Native elder related publication
- Training Native researchers in the aging field



# Examples of Application of Assessment Data

- Tribal support for service program justification
- Proposals
  - Health Care Center
  - New Gym
- Tracking
- Gain partnerships
- Information sharing with community & government
- Identifying needs and resources
- Assessing mental health needs
- Enhancing Tribal Leadership







### The Needs Assessment Team

- ❖ Twyla Baker Demaray, M.S.- NCRNAA Director
- Jacob Davis, B.A.-Project Coordinator
- Jacque Gray, Ph.D., Associate Professor
- Paula Carter, Ph.D., Assistant Professor
- \* Marilyn Klug, Ph.D., Biostatistician
- Ann Miller-Project Assistant
- Patty Lambert, B.A., Research Specialist
- Melissa Wheeler-Graduate Research Assistant
- Michael Mudgett-Student Research Assistant



### **Additional Resources**

Where can I find my population number?

Census Data – (Data from the 2010 census can be located at

http://factfinder.census.gov/home/aian/sf\_aian.html - this site locates data for each of the 539 tribes online. It is a source for getting a demographic profile of your tribe.

For larger groupings containing numerous tribes in a single organization data can be obtained from <a href="http://factfinder.census.gov/home/aian/sf2\_sf4.html">http://factfinder.census.gov/home/aian/sf2\_sf4.html</a> where findings are based on 39 tribal groupings.

Hawaiian sites should use the Hawaiian Data Center



## Contact Information

- ❖ For more information contact:
  National Resource Center on
  Native American Aging
- Center for Rural Health
- ❖ School of Medicine and Health Sciences
- ❖ Grand Forks, ND 58202-9037
- **❖**Tel: 800-896-7628
- **❖**Fax: (701) 777-6779
- http://www.nrcnaa.org